

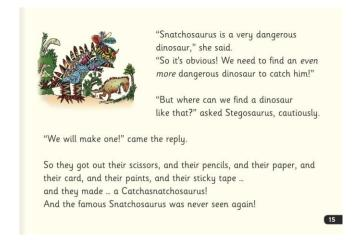


Parent Meeting
Listening to your child read

#### Read Write Inc. Storybooks









#### Three reads

## Accuracy

Fluency

Comprehension



#### After the third read....





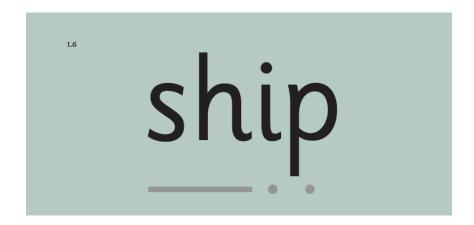


#### 'I love how well you can read this book!'





#### 'Special Friends', 'Fred Talk'



# Black Hat Bob Black Hat Bob is on his ship. This is his peg leg.



#### **Red Words**

Ι

# said

This is Red Hat Rob.



"I will grab that cash box," he said.



### Which books will children bring home?





#### **RWI Phonics e-Book subscription**



Read Write Inc. Phonics eBook Library



#### Welcome to the Read Write Inc. Phonics eBook Library.

Here you'll find eBooks of the core Storybooks for Read Write Inc. Phonics, from the Sound Blending books to Grey level. There are also two non-fiction eBooks for each level, from Green to Grey. Click the resources tab to explore the collection, or download our overview chart for a full list.

You can assign these eBooks for pupils to read at home after the 'third read' of the book in class.

Ready to get started? Find out how to  $\underline{\text{set up individual student logins}}$  and more on our support site.

Not subscribed yet? Find out how to subscribe to the Read Write Inc. Phonics eBook Library.





#### Phonics Practice at Home Yellow Quiz 1

Phonics Practice at Home quizzes are designed to reinforce the Speed Sounds lessons and Storybook reading activities that have taken place at school. Yellow Quiz 1 is suitable for children who are currently reading Yellow Storybook 1. Speed Sounds focus: Set 3 ea oi a-e i-e o-e u-e aw are ur er ow ai oa. Word focus: Yellow Speedy Green Words, Set 3 Phonics Green Words, Red Words.

RWI Phonics Yellow



Read the sentence. Then look carefully at the pictures. Choose the picture that matches the sentence.

The goat likes to soak in the bath with plenty of soap.





Listen to the Red Words.

Fill each gap with the word you hear.

















#### **Book Bag Books**

- Extra reading practice at home.
- Linked to the story they have read in class.
- Matched to the sounds children know.














Ask your child to read the sounds and words before they read the story.

They will enjoy teaching you to read these words too.









When your child reads the story, encourage them to read the word in Fred Talk if they hesitate or read it incorrectly.

Praise them when they succeed.



Read back each sentence or page to keep the plot moving.

Your child's energy is going into reading the words not the story.



- 1. Avoid reading the story to them first.
- 2. Avoid asking your child to guess a word by looking the pictures.
- 3. Try not to become irritable if your child ever struggles!

Keep smiling!



#### Online resources available

Ruth Miskin Parents' Page:

https://www.ruthmiskin.com/parents/

Ruth Miskin Facebook:

https://www.facebook.com/miskin.education

Free e-books for home reading:

http://www.oxfordowl.co.uk/Reading/



The more that you read, the more things you will know. The more that you learn, the more places you'll go!

Dr. Seuss



## Any questions?



